

Our **Mission**

"Our mission is to provide our multifamily clients with proven, personalized service that not only achieves—but exceeds—their investment objectives. Through a spirit of honesty, integrity and ingenuity, our team of brokerage, research and marketing professionals, with expertise in the San Fernando Valley and Tri-Cities markets, aims to maximize returns while safeguarding the best interests of our clients."





Team Website

Team Video









Exclusive Advisors



Ghobadi
Executive Vice
President



Blake **Jauregui** Associate



Jared
Papazian
Associate Vice
President



Tony **Sameyah**Senior Associate



Jim Jacobsen Client Services Specialist

Disclaimer

This Memorandum contains select information pertaining to the Property and the Owner and does not purport to be all-inclusive or contain all or part of the information which prospective investors may require to evaluate a purchase of the Property. The information contained in this Memorandum has been obtained from sources believed to be reliable, but has not been verified for accuracy, completeness, or fitness for any particular purpose. All information is presented "as is" without representation or warranty of any kind. Such information includes estimates based on forward-looking assumptions relating to the general economy, market conditions, competition and other factors which are subject to uncertainty and may not represent the current or future performance of the Property. All references to acreages, square footages, and other measurements are approximations. This Memorandum describes certain documents, including leases and other materials, in summary form. These summaries may not be complete, nor accurate descriptions of the full agreements referenced. Additional information and an opportunity to inspect the Property may be made available to qualified prospective purchasers.



Table of Contents

Property Profile

Financial Analysis

18 Market Context

Area Overview

Property **Profile**

- Property **Overview**

Address	1111, 1121-1123 N. Los Robles Avenue, & 392-406 Douglas Street, Pasadena, CA
APN	5729-030-023; 010; 022
Year Built	1910, 1911 and 1923
Number of Units	16 units
Number of Buildings	7
Building Area	±11,874 SF
Land Area	±55,499 SF
Zoning	PSR3
Roof	Shingles
Stories	One and two
Parking	30 spaces

- 16 total units built in 1911, 1910 and 1923
- Well maintained buildings with all units in good condition
- Good unit mix of one, two and three bedrooms
- Desirable Pasadena location
- Properties on N. Los Robles Avenue are on the National Register of Historic Places which gives potential for significant tax relief (Mills Act)
- Huge development potential
- Roofs are in good condition
- Eight units have central A/C and heat
- All copper plumbing throughout
- Newer wiring and breaker subpanels
- 30 parking spaces
- 220V electric car charging outlets
- Potential for additional income by renting garages, carport and two large basements
- In-unit laundry in all units on Douglas St as well as 1121 and 1123 N. Los Robles Ave
- Opportunity to build additional units and ADU
- Up the street from Downtown Pasadena
- Very short trip from Marshall High School
- Close proximity to the Rose Bowl Stadium and Brookside Golf Course
- Plenty of nearby shops, restaurants and bars
- Easy access to the 210 Freeway

Colliers International's Ghobadi Multifamily Team is delighted to present these exceptional adjacent properties located at 1111, 1121-1123 N. Los Robles Avenue, and 392-406 Douglas Street, Pasadena, 91104.

The property at 1111 N. Los Robles Avenue, constructed in 1911, comprises three 1-bedroom/1-bathroom units, two 2-bedroom/2-bathroom units, and three Studio units totaling approximately 5,194 rentable square feet on a parcel of ±29,046 square feet of land zoned PSR3. The adjacent property at 1121-1123 N. Los Robles Avenue, built in 1910, consists of a duplex with a 3-bedroom/3-bathroom unit and a 2-bedroom/2-bathroom unit, resulting in approximately 2,754 rentable square feet on a parcel of ±8,251 square feet of land zoned PSR3. Lastly, 392-406 Douglas Street, constructed in 1923, offers a unit mix of four 1-bedroom/1-bathroom units, one 2-bedroom/ 2-bathroom unit, and one 2-bedroom/1-bathroom unit totaling nearly 3,926 rentable square feet on a parcel of ±18,202 square feet of land zoned PSR6. The appealing unit mix coupled with its development potential and desirable location in Pasadena makes these buildings an enticing opportunity for investors looking to expand their portfolio.

Situated on N. Los Robles Avenue and Douglas Street between N. Fair Oaks Avenue and N. Lake Avenue, these buildings offer close proximity to Marshall High School and convenient access to Downtown Pasadena with its charming restaurants, bars and abundant shopping options. The properties are also close to the Rose Bowl Stadium and Brookside Golf Course, contributing to the rising demand for rentals in this neighborhood.








































































Pricing & Financial **Summary**

Price	\$6,250,000
Year Built	1910 / 1911 / 1923
Units	16
Price/Unit	\$390,625
Building Size	11,874
Price/BSF	\$526.36
Lot Size (SF)	55,499
Zoning	PSR3
APN	5729-030-023; 010; 022
Cap Rate	3.61%
GRM	16.73
Pro Forma Cap Rate	4.60%
Pro Forma GRM	14.47





Rent Roll

Unit #	Unit Type	Unit SF	Notes	Rent	Pro Forma
1111 N. Robles Avenue					
1111-1	1+1	1,100		\$2,200	\$2,450
1111-2	2+1	750		\$2,300	\$2,550
1111-3	Studio	250		\$1,100	\$1,450
1111-4	1+1	550		\$1,725	\$1,950
1111-5	1+1	650		\$1,850	\$2,050
1111-6	2+1	750		\$2,000	\$2,550
1111-7	Studio	375		\$1,650	\$1,650
1111-8	Studio	375		\$1,425	\$1,650
1121-1123 N. Robles Avenue					
1121	3+2	1,200		\$3,050	\$3,150
1123	2+2	1,100		\$1,836	\$2,850
392-406 Douglas Street					
392	2+1	1,100	House	\$2,600	\$2,750
398	2+2	1,200	House	\$2,650	\$2,950
402A	1+1	650		\$1,750	\$2,050
402B	1+1	650		\$1,650	\$2,050
404	1+1	550		\$1,750	\$1,950
406	1+1	550		\$1,600	\$1,950
TOTAL	16	11,800		\$31,136	\$36,000
Gross Scheduled Monthly Rental Income			\$31,136	\$36,000	
Gross Scheduled Annual Renta	I Income			\$373,632	\$432,000
Monthly Laundry Income				\$125	\$125
Annual Laundry Income				\$1,500	\$1,500
Total Yearly Scheduled Income				\$375,132	\$433,500

Unit Mix Summary

Unit Type	# of Units	BSF	Total RSF	Current Rent/Unit	Current Rent/SF	Total Rent	Market Rent/Unit	Market Rent/SF	Total Market Rent
Studio	3	333	1,000	\$1,391.67	\$4.18	\$4,175	\$1,583.33	\$4.75	\$4,750
1 Bedroom 1 Bath	7	671	4,700	\$1,789.29	\$2.66	\$12,525	\$2,064.29	\$3.07	\$14,450
2 Bedroom 1 Bath	3	867	2,600	\$2,300.00	\$2.65	\$6,900	\$2,616.67	\$3.02	\$7,850
2 Bedroom 2 Bath	2	1,150	2,300	\$2,243.00	\$1.95	\$4,486	\$2,900.00	\$2.52	\$5,800
3 Bedroom 2 Bath	1	1,200	1,200	\$3,050.00	\$2.54	\$3,050	\$3,150.00	\$2.63	\$3,150
Totals / Wtd. Averages	16	742	11,874	\$1,946.00	\$2.62	\$31,136	\$2,250.00	\$3.03	\$36,000
Annual Rent Potential						\$373,632			\$432,000



	Current %	Current	Pro Forma %	Pro Forma
Gross Potential Rent		\$373,632		\$432,000
Laundry Income		\$1,500		\$1,500
Gross Potential Income		\$375,132		\$433,500
Less Economic Vacancy	-3.00%	-\$11,209	-3.00%	-\$12,960
Effective Gross Income		\$363,923		\$420,540
Less Expenses	38.05%	\$138,461	31.60%	\$132,881
Net Operating Income		\$225,462		\$287,659

Expenses

	Current	PSF	Per Unit	Pro Forma	PSF	Per Unit	Notes
Real Estate Taxes	\$78,125	\$6.58	\$4,883	\$78,125	\$6.58	\$4,883	Tax Rate based on new value/price
Insurance	\$6,900	\$0.58	\$431	\$6,900	\$0.58	\$431	Estimated
Utilities	\$12,500	\$1.05	\$781	\$12,500	\$1.05	\$781	Estimated
Repairs & Maintenance	\$17,100	\$1.44	\$1,069	\$17,100	\$1.44	\$1,069	Estimated
Landscaping	\$4,440	\$0.37	\$278	\$4,440	\$0.37	\$278	Estimated
Professional Management	\$18,196	\$1.53	\$1,137	\$12,616	\$1.06	\$789	Estimated
Pest Control	\$1,200	\$0.10	\$75	\$1,200	\$0.10	\$75	Estimated
Total Expenses	\$138,461	\$11.66	\$8,654	\$132,881	\$11.19	\$8,305	

Market **Context**

Rent Comparables



629 Prescott St, Pasadena, CA 91104

Year Built: 1923

Units: 5

Type: Studio **Rent**: \$1,475

SF: 250



817 N Garfield Ave, Pasadena, CA 91104

Year Built: 1959

Units: 7

Type: 1 Bed + 1 Bath

Rent: \$1,900

SF: 750



1550-1554 N Lake Ave, Pasadena, CA 91104

Year Built: 1924

Units: 3

Type: Studio **Rent**: \$1,995

SF: 425



752 N Marengo Ave, Pasadena, CA 91103

Year Built: 1954

Units: 5

Type: 1 Bed + 1 Bath

Rent: \$2,095

SF: 610



253 E Villa St, Pasadena, CA 91101

Year Built: 1954

Units: 8

Type: 1 Bed + 1 Bath

Rent: \$1,650 **SF**: 510



1136 N Mentor Ave, Pasadena, CA 91104

Year Built: 1913

Units: 3

Type: 1 Bed + 1 Bath

Rent: \$2,100

SF: 600

Rent Comparables



748 Earlham St, Pasadena, CA 91101

Year Built: 1900

Units: 4

Type: 1 Bed + 1 Bath

Rent: \$2,300

SF: 408



734 Mountain St, Pasadena, CA 91104

Year Built: 1965

Units: 14

Type: 2 Bed + 1 Bath

Rent: \$2,395

SF: 750



1509 Raymond Ave, Pasadena, CA 91103

Year Built: 1963

Units: 10

Type: 2 Bed + 1 Bath

Rent: \$1,950

SF: 869



746 Earlham St, Pasadena, CA 91101

Year Built: 1900

Units: 4

Type: 2 Bed + 1 Bath

Rent: \$2,800

SF: 630



1079 N Summit Ave, Pasadena, CA 91103

Year Built: 1960

Units: 8

Type: 2 Bed + 1 Bath

Rent: \$1,975

SF: 800



987 E Del Mar Blvd, Pasadena, CA 91106

Year Built: 1987

Units: 18

Type: 2 Bed + 2 Bath

Rent: \$2,600

SF: 850

Rent Comparables



801 N Garfield Ave, Pasadena, CA 91104

Year Built: 1985

Units: 20

Type: 2 Bed + 2 Bath

Rent: \$2,800

SF: 899



160 S Michigan Ave, Pasadena, CA 91106

Year Built: 1965

Units: 18

Type: 3 Bed + 2 Bath

Rent: \$3,595 **SF**: 1,200



590 N Los Robles Ave, Pasadena, CA 91101

Year Built: 1963

Units: 24

Type: 2 Bed + 2 Bath

Rent: \$2,995 **SF**: 1,200



293 N Hill Ave, Pasadena, CA 91106

Year Built: 1905

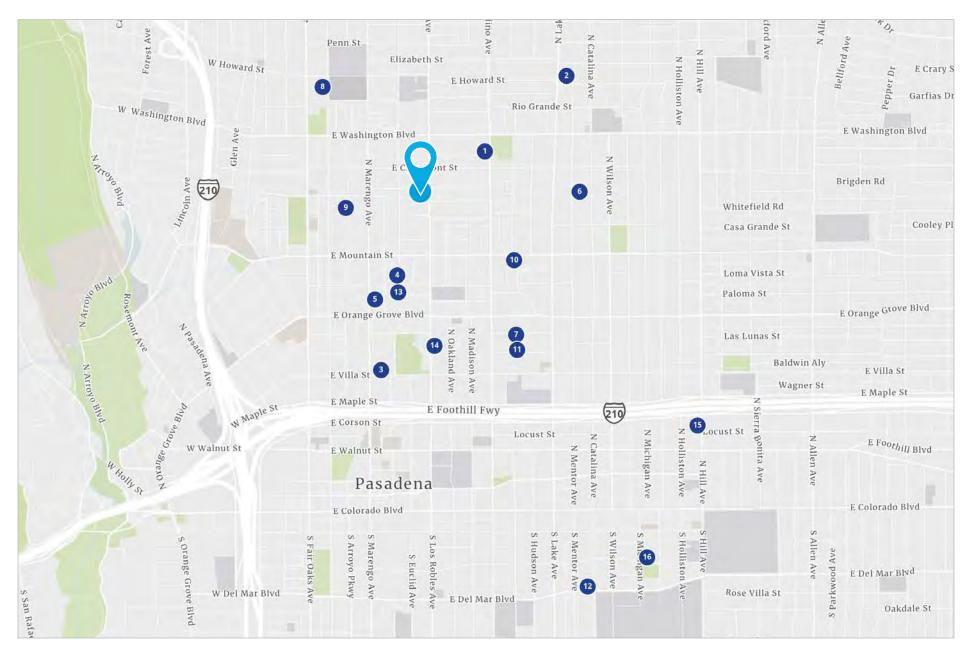
Units: 10

Type: 3 Bed + 1 Bath

Rent: \$2,600 **SF**: 1,100



Rent Comparables Map



Sale Comparables



1559 Hill Ave, Pasadena, CA 91104

Price: \$5,500,000

Year Built: 1949 **\$/SF:** \$416.16 **Units**: 28 **Cap Rate:** 5.92%

Building SF: 13,216 GRM: N/A

\$/Unit: \$196,429 **Sale Date:** 10/31/2023



1242-1250 Mentor Ave, Pasadena, CA 91104

Price: \$4,500,000

Year Built: 1962 **\$/SF:** \$267.06 **Units**: 18 **Cap Rate:** 4.56% **Building SF: 16,850 GRM:** 13.68

\$/Unit: \$250,000 **Sale Date:** 9/6/2023



267 Barthe Drive, Pasadena, CA 91103

Price: \$3,050,000

Year Built: 1959 **\$/SF:** \$274.35 **Units**: 18 **Cap Rate:** 2.88% **Building SF: 11,117 GRM:** 17.49

\$/Unit: \$169,444 **Sale Date:** 10/31/2023



830 Euclid Ave, Pasadena, CA 91104

Price: \$1,150,000

Year Built: 1949 **\$/\$F**: \$533.89 Units: 5 **Cap Rate:** 8.71% **Building SF:** 2,154 GRM: N/A

\$/Unit: \$230,000 **Sale Date:** 3/15/2023



790 Orange Grove Blvd, Pasadena, CA 91104

Price: \$1,400,000

Year Built: 1923 **\$/\$F:** \$483.76 Units: 5 **Cap Rate:** 7.20% Building SF: 2,894 **GRM:** 10.51

\$/Unit: \$280,000 **Sale Date:** 4/10/2023



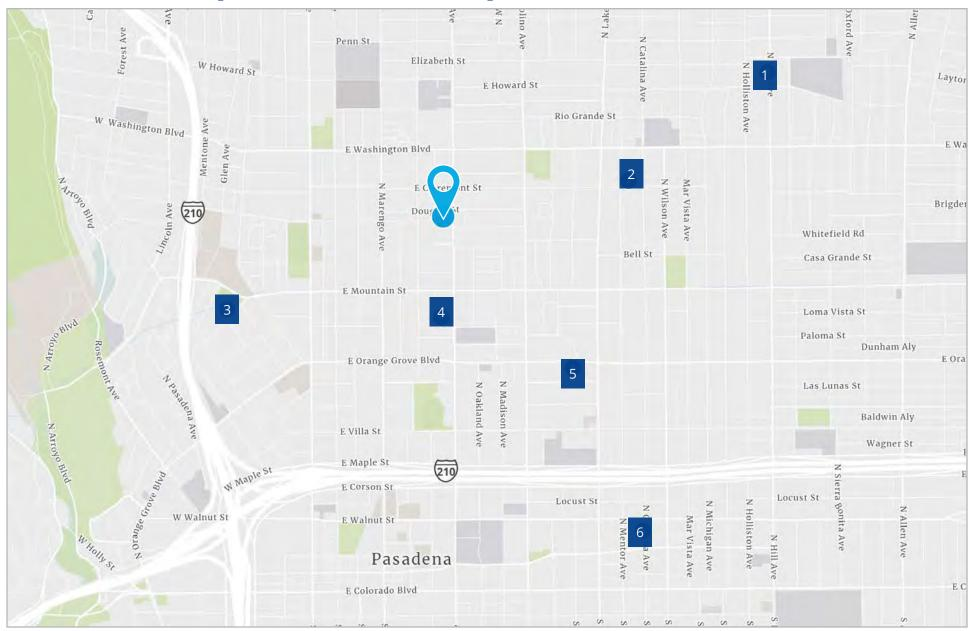
175 Catalina Ave, Pasadena, CA 91106

Price: \$1,400,000

Year Built: 1964 **\$/SF:** \$265.96 **Units**: 5 **Cap Rate:** 4.00% Building SF: 5,264 **GRM:** 15.02

\$/Unit: \$280,000 Sale Date: 10/16/2023

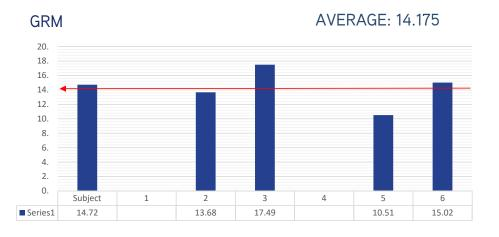
Sale Comparables Map

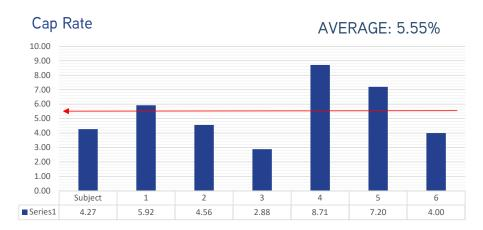


Sale Comparables Charts









On the Market **Properties**

Land SF: 51,401



820 N Raymond Ave, Pasadena, CA 91103

Sale Price: \$17,480,000 **\$/Unit:** \$349,600 Year Built: 1964 **\$/\$F:** \$437.00 **Units**: 50 **Cap Rate:** 4.08% **Building SF: 40,000 GRM:** 16.46

Days On Market: 133



826 N Summit Ave, Pasadena, CA 91103

Sale Price: \$1,295,000 **\$/Unit:** \$259,000 Year Built: 1956 **\$/\$F:** \$354.02 Units: 5 **Cap Rate:** 4.51% **Building SF: 3,658 GRM:** 14.83

Land SF: 12,012 Days On Market: 128



777 N Los Robles Ave, Pasadena, CA 91104

Sale Price: \$2,449,000 **\$/Unit:** \$222.636 Year Built: 1910 **\$/SF:** \$367.50 Units: 11 **Cap Rate:** 5.48% Building SF: 6,664 **GRM:** 11.66

Land SF: 13,939 Days On Market: 113



753 N Garfield Ave, Pasadena, CA 91104

Sale Price: \$1,425,000 **\$/Unit:** \$356,250 Year Built: 1959 **\$/SF:** \$350.90 Units: 4 **Cap Rate:** 5.40% Building SF: 4,061 **GRM:** 13.57

Land SF: 11,064 Days On Market: 210



346 E Orange Grove Blvd, Pasadena, CA 91104

Sale Price: \$1,450,000 **\$/Unit:** \$362,500 Year Built: 1908 **\$/\$F:** \$426.10 Units: 4 **Cap Rate:** 4.72%

Building SF: 3,403 **GRM:** 14.74

Land SF: 10,132 Days On Market: 430



515-517 N El Molino Ave, Pasadena, CA 91101

Sale Price: \$5,600,000 **\$/Unit:** \$350,000 Year Built: 1955 **\$/\$F:** \$393.26 **Units**: 16 **Cap Rate:** 4.00% **Building SF:** 14,240 **GRM:** 16.00

Land SF: 20,996 **Days On Market:** 13



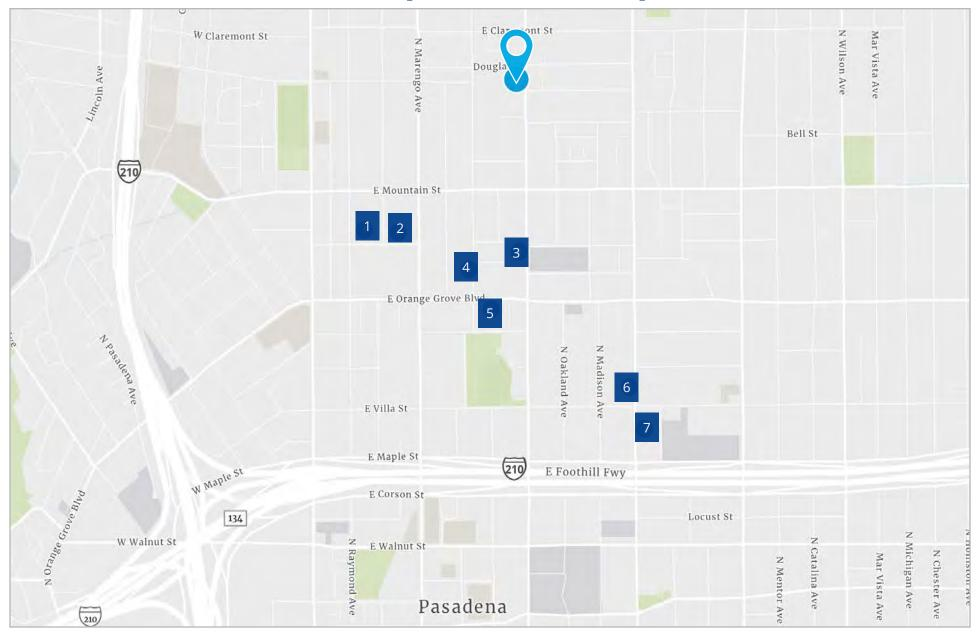
430 El Molino Ave, Pasadena, CA 91101

Sale Price: \$1,980,000 **\$/Unit:** \$396,000 Year Built: 1921 **\$/SF:** \$537.46 **Units**: 5 **Cap Rate:** 4.46%

Building SF: 3,684 GRM: 15.54

Land SF: 9,148 Days On Market: 50

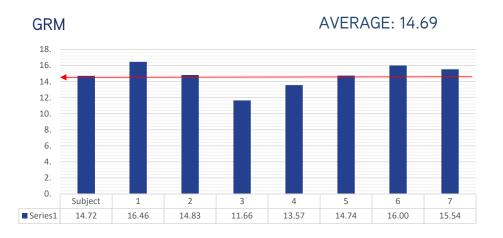
On the Market **Properties Map**

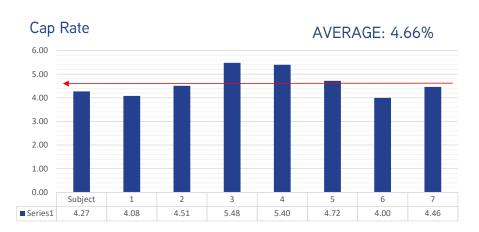


On the Market **Properties Charts**









Area **Overview**











Location **Overview**

Nestled in the foothills of the San Gabriel Mountains, the city of Pasadena sits about ten miles northeast of Downtown Los Angeles. Known as the City of Roses, Pasadena hosts the annual Rose Parade, where a variety of floats covered in flowers file through the streets. And to add to the rose theme, Pasadena is also home to Rose Bowl Stadium, which hosts a yearly championship college football game in addition to a monthly flea market.

Residents live near the California Institute of Technology and where Albert Einstein lived while he taught at the university. Other attractions are NASA's Jet Propulsion Laboratory, the Norton Simon Museum, and the whimsical Doo Dah Parade. Historic sites in Pasadena include the Gamble House, the shops in Old Pasadena, the interactive Kidspace Children's Museum and Pasadena City Hall.

There's plenty of mass transit in the city of Pasadena, between light rail stations and public bus stops, including the Memorial Park Light Rail Station, which travels directly into Downtown Los Angeles. With an abundance of shopping, dining, and entertainment options, Pasadena is as convenient as ever. But just because it's an urban area doesn't mean there isn't room for outdoor recreation. Central Park and Pasadena Memorial Park provide for historic memorials, open green space, and summer concerts!



Major Roads

Interstate 210 Fwy 4 min / 1.2 mi

E Colorado Blvd 5 min / 1.5 mi



Transportation

Memorial Park Station 6 min / 1.7 mi

Glendale Metrolink 14 min / 10.3 mi



International Airports

Burbank-Bob Hope (BUR) 25 min / 17.8 mi

> Los Angeles (LAX) 42 min / 26.5 mi

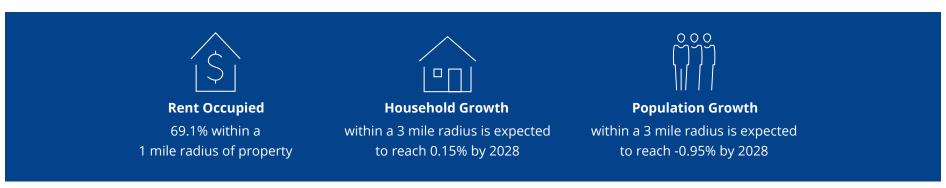
Demographics

Demographic Overview

	1 Mile	3 Miles	5 Miles
Population			
Total Population Est. 2023	38,411	168,752	363,030
Male	49.3%	49.0%	48.8%
Female	50.7%	51.0%	51.2%
Race & Ethnicity			
White	25.5%	39.9%	37.6%
Black	11.6%	10.6%	6.1%
American Indian/Alaska Native	2.9%	1.3%	1.2%
Asian	9.1%	16.0%	24.4%
Hawaiian/Pacific Islander	0.2%	0.1%	0.1%
Other	32.5%	16.3%	15.5%
Two or More Races	18.4%	15.7%	15.1%
Income			
Average Household Income	\$100,098	\$144,852	\$155,647
Median Household Income	\$ 71,496	\$ 99,105	\$104,889
Housing			
Median Housing Value	\$847,201	\$962,569	\$1,049,045
Owner Occupied	30.9%	46.5%	52.2%
Renter Occupied	69.1%	53.5%	47.8%

Top Employers

Top Employers	Number of Employees			
	1 Mile	3 Miles	5 Miles	
Building/Grounds Cleaning/Maint.	1,860	3,798	5,652	
Management	1,854	12,069	27,796	
Office/Administrative Support	1,819	6,888	16,286	
Food Preparation/Serving Related	1,532	3,837	7,204	
Sales and Sales Related	1,389	5,844	13,154	
Education/Training/Library	1,185	7,237	14,205	
Business/Financial	1,090	6,195	14,177	
Arts/Design/Ent./Sports/Media	942	6,282	13,620	
Construction/Extraction	905	2,250	4,719	
Healthcare Support	876	2,884	5,687	
Healthcare Practitioner/Technician	801	5,506	13,310	
Transportation/Material Moving	794	3,004	6,796	
Production	470	1,508	3,970	



Source: American Community Survey (ACS), Esri and Bureau of Labor Statistics, U.S. Census



Colliers

Colliers

6324 Canoga Avenue | Suite 100 Woodland Hills, CA 91367 +1 818 905 5800

Reza Ghobadi

Executive Vice President Lic. 01780045 +1 818 325 4142 reza.ghobadi@colliers.com

Blake Jauregui

Associate Lic. 02207249 +1 818 325 4025 blake.jauregui@colliers.com

Jared Papazian

Associate Vice President Lic. 02018676 +1 818 325 4145 jared.papazian@colliers.com

Tony Sameyah

Senior Associate Lic. 02015965 +1 818 325 4106 tony.sameyah@colliers.com

Jim Jacobsen

Client Services Specialist Lic. 01367151 +1 818 334 1881 jim.jacobsen@colliers.com

Copyright © 2023 Colliers International Greater Los Angeles, Inc. This document has been prepared by Colliers International for advertising and general information only. Colliers International makes no guarantees, representations or warranties of any kind, expressed or implied, regarding the information including, but not limited to, warranties of content, accuracy and reliability. Any interested party should undertake their own inquiries as to the accuracy of the information. Colliers International excludes unequivocally all inferred or implied terms, conditions and warranties arising out of this document and excludes all liability for loss and damages arising there from. This publication is the copyrighted property of Colliers international and/or its licensor(s).

colliers.com